

SEMICONDUCTOR TECHNICAL DATA

SD03C ~ SD36C

Bidirectional TVS Diodes

DESCRIPTION

The SD03C ~ SD36C Series is designed for applications requiring transient overvoltage protection capability. They are intended for use in voltage and ESD sensitive equipment such as computers, printers, business machines, communication systems, medical equipment and other applications. These devices are ideal for situations where board space is at a premium.

This series has been specifically designed to protect sensitive components which are connected to power, data and transmission lines from overvoltage caused by ESD(electrostatic discharge), CDE (Cable Discharge Events), and EFT (electrical fast transients).

ORDERING INFORMATION

Device: SD03C ~ SD36CPackage: SOD-323Material: Halogen freePacking: Tape & Reel

♦ Quantity per reel: 3,000pcs

FEATURES

- ♦ IEC61000-4-2 (ESD) ±15kV (air), ±8kV (contact)
- ♦ IEC61000-4-4 (EFT) 40A (5/50ηs)
- ♦ 350 Watts Peak Pulse Power per (tp=8/20µs)
- ♦ Protects one I/O line (bidirectional)
- ♦ Low clamping voltage
- ♦ Working voltages :3V,5V,8V,12V,15V,18V,24V, 36V


MACHANICAL DATA

- ♦ SOD-323 package
- ♦ Flammability Rating: UL 94V-0
- ♦ Packaging: Tape and Reel
- ♦ High temperature soldering guaranted:260 °C/10s
- ♦ Reel size: 7 inch
- ♦MSL 1

APPLICATIONS

- ♦ Cell Phone Handsets and Accessories
- ♦ Microprocessor based equipment
- ♦ Personal Digital Assistants (PDA's)
- ♦ Notebooks, Desktops, and Servers
- ♦ Portable Instrumentation
- ♦ Networking and Telecom
- ♦ Serial and Parallel Ports.
- ♦ Peripherals

PIN CONFIGURATION



PACKAGE OUTLINE





SD03C ~ **SD36C**

Bidirectional TVS Diodes

ABSOLUTE MAXIMUM RATING							
Symbol	Parameter	Value	Units				
V _{ESD}	ESD per IEC 61000-4-2 (Air) E -4-2 (Contact)	±15 ±8	kV				
P _{PP}	Peak Pulse Power (8/20µs)	350	W				
T _{OPT}	Operating Temperature	-55/+150	°C				
T _{STG}	Storage Temperature	-55/+150	°C				
T _L	Lead Soldering Temperature	260 (10 sec.)	°C				

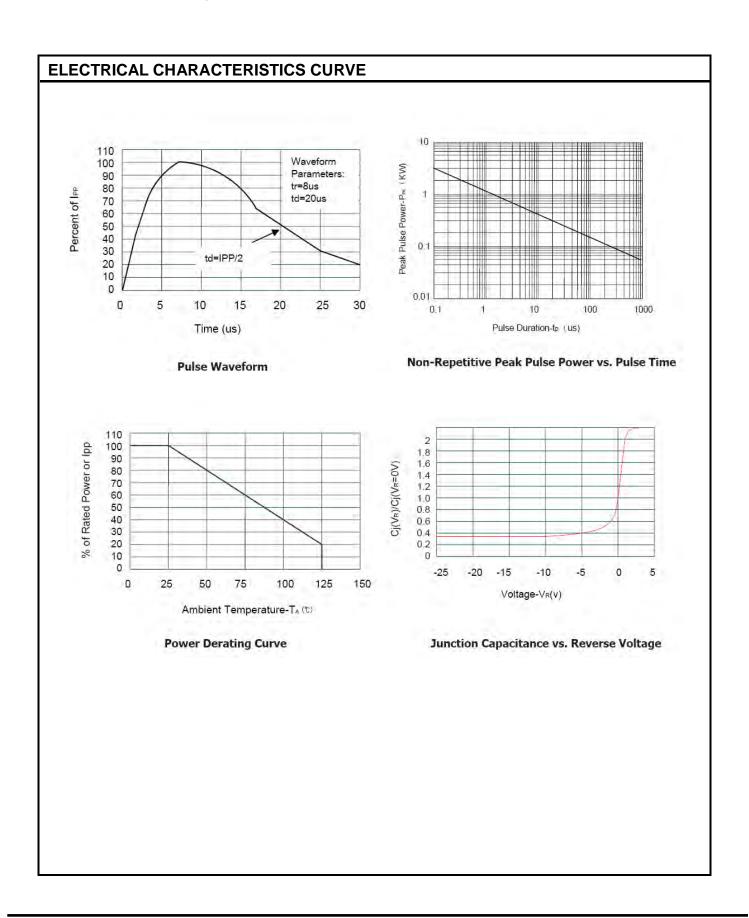
ELECTRICAL CHARACTERISTICS (Tamb=25°C)									
PART NUMBER	DEVICE MARKING	V _{RWM} (V) (max.)	V _B (V) (min.)	I _T (mA)	V _C @1A (V) (max.)	('	/c V) . (@A))	I _R (μΑ) (max.)	C _T (pF) (max.)
SD03C	03B	3.3	4.0	1	7.5	13.0	20	40	450
SD05C	05B	5.0	6.0	1	9.8	18.0	17	10	200
SD08C	08B	8.0	8.5	1	13.4	24.0	15	2	120
SD12C	12C	12.0	13.3	1	19.0	32.0	11	1	75
SD15C	15B	15.0	16.7	1	24.0	38.0	10	1	68
SD18C	18B	18.0	20.0	1	29.0	45.0	9	1	57
SD24C	24B	24.0	26.7	1	43.0	52.0	7	1	50
SD36C	36B	36.0	40.0	1	60.0	75.0	5	1	35

Revision No: 0



SD03C ~ SD36C

Bidirectional TVS Diodes

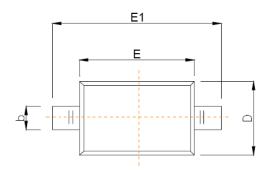


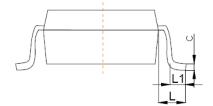


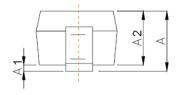
SD03C ~ SD36C

Bidirectional TVS Diodes

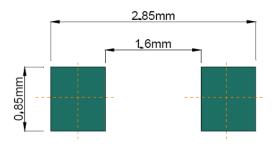
SOD-323 PACKAGE OUTLINE DIMENSIONS







Symbol	Dimensions In Millimeters				
Symbol	Min	Max			
Α		1.00			
A1	0.000	0.100			
A2	0.800	0.900			
b	0.250	0.350			
С	0.080	0.150			
D	1.200	1.400			
E	1.600	1.800			
E1	2.500	2.700			
е	1.800	2.040			
L	0.475 REF				
L1	0.250	0.400			
θ	0°	8°			



Recommended Pad outline